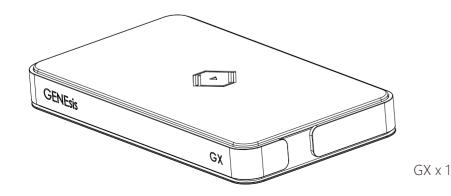
SILENT ANGEL


© 2022 Thunder Data Co. Ltd. All rights reserved. support@thunder-data.com http://www.silentangel.com/

Quick Start Guide

Silent Angel GX

Package Contents







 $ \mathcal{T} $

Power Cord x 1

Clock Cable x 4

Quick Start Guide x 1

Warranty Card x 1

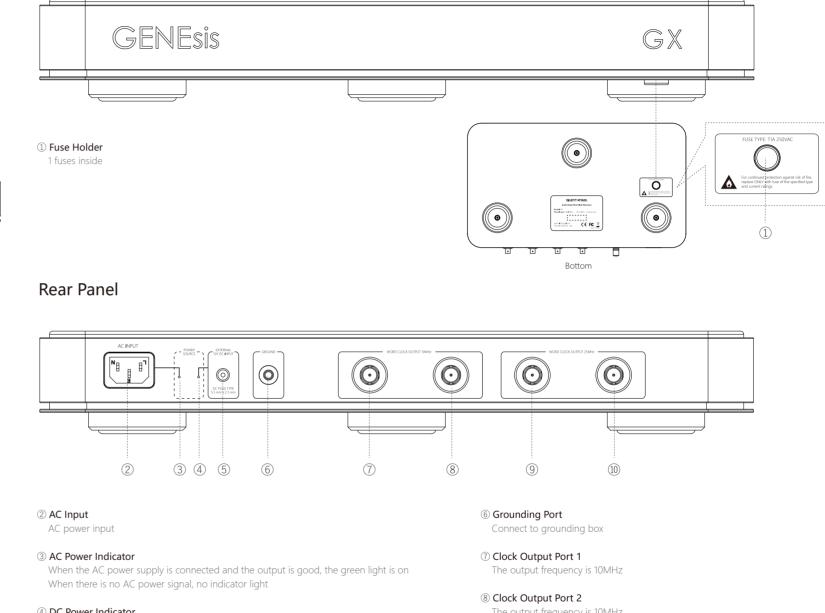
1 Clo

ole x 4

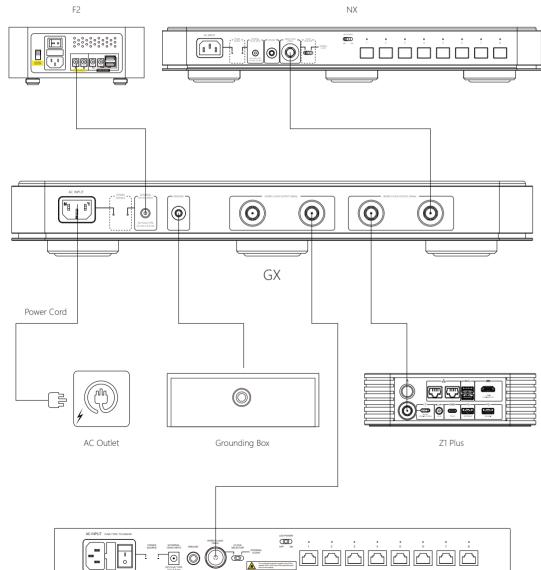
Product Features

Front Panel

- Four clock outputs: Four digital clock outputs.
- Gold-plated ports: Premium gold-plated housing ports enhance transmission guality.
- Two different frequency: Two 10MHz outputs and two 25MHz outputs.



Connection Diagram





(4) DC Power Indicator

When the DC power supply is connected and the output is good, the green light is on When there is no DC power signal, no indicator light

5 DC Input

5.5mm x 2.5mm DC 12V DC power input port (can be connected to Silent Angel F2 linear power supply)

the DC power indicator lights up

The output frequency is 10MHz

③ Clock Output Port 3 The output frequency is 25MHz

10 Clock Output Port 4 The output frequency is 25MHz