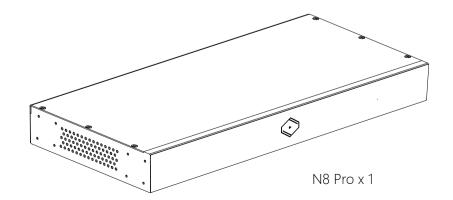
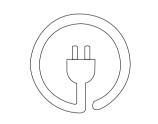
Quick Start Guide

Silent Angel N8 Pro

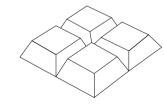
Package Contents



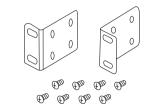








Rubber Feet x 4



Mounting Screws x 8

Ethernet Cable x 1



Mounting Brackets x 2



Quick Start Guide x 1

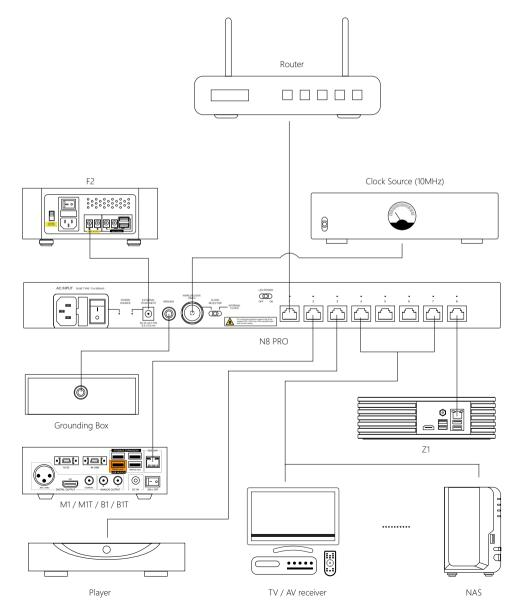


Warranty Card x 1

Product Features

- Satellite grade power module, which is stable and reduces interference to the switch circuit
- The seperated LAN ports can reduce the interference between each other, and can connect to thicker cable
- Pure gold-plated RJ-45 network connector
- Connect grounding port to the Hi-Fi grounding box to reduce small interference at ground signal
- Featured LED indicator switch
- BNC external clock input is suitable for your existing clock system (" only for models that support external clock input ")

Connection Diagram



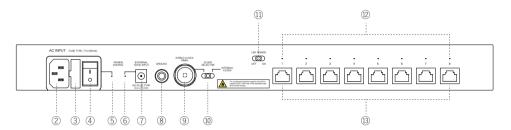
Front Panel



When power is on, it shows Green Light.

When no power, it shows no light.

Rear Panel



2 AC Input

AC power input

③ Fuse Holder

2 fuses inside

- (4) AC Power Switch
- Control AC power input

(5) AC Power Indicator

When AC power is connected and power switch is on, it shows Green Light. When no AC power or power switch is off, it shows no light.

6 DC Power Indicator

When DC power is connected, it shows Green Light. When no DC power, it shows no light.

⑦ DC Input

5.5mm x 2.5mm DC 12V power input (can be connected to Silent Angel F2 or suitable 12VDC linear power supply)

* When both DC and AC power are connected, the DC power input will be used and the DC power indicator lights up

® Grounding Port

Connect to grounding box

(9) Clock Input (only for models that support external power input) 10MHz clock input port (BNC connector, 50 ohms impedance)

(1) Clock Selector (only for models that support external power input)

To use external clock, slides to the side of World Clock and power cycle To use internal clock, slides to the side of Internal Clock and power cycle

1 LAN Port Indicator Switch

Switch 8 LAN port status indicators on or off

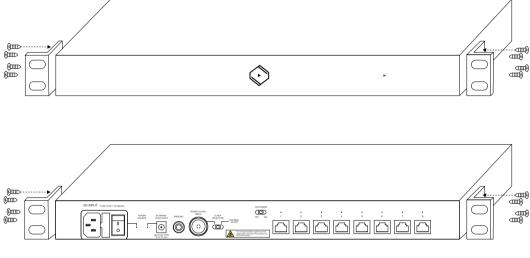
12 LAN Port Status Indicator

Lights up when network is connected. Flashes when transmitting or receiving data. When 1-8 network port link up at 1000Mbps and the LAN port indicator switch is on, it shows Green Light. When 1-8 network port link up at 100Mbps and the LAN port indicator switch is on, it shows Amber Light.

⁽¹³⁾ Gigabit Ethernet Port 1-8

Support 1000Mbps (1000BASE-T) and 100Mbps (100BASE-T)







Rack

Hardware Installation



FAILURE TO PROVIDE PROPER VENTILATION MAY CAUSE FIRE HAZARD. KEEP AT LEAST 20 MM OF CLEARANCE NEXT TO THE VENTILATION HOLES FOR ADEQUATE AIRFLOW.

To reduce the risk of fire or electric shock, do not expose the N8 Pro to rain or moisture.

Attach the Mounting Brackets

N8 Pro can be installed in a 19 inch rack showing either the ports or Front Panel. Please fit mounting brackets at the required case positions using screws provided.



SILENT ANGEL

© 2021 Thunder Data Co. Ltd. All rights reserved.

support@thunder-data.com

http://www.silent-angel-audio.com/